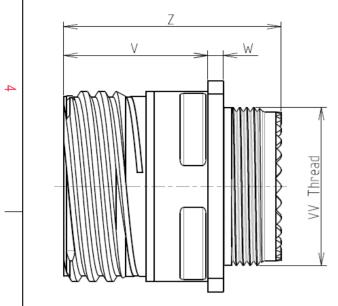
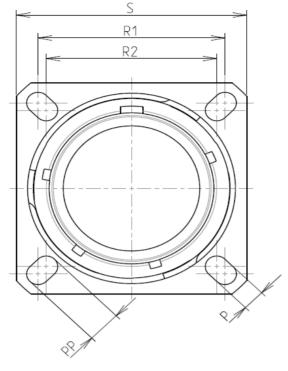
Ξ	۵	ار	m	D	0	







Keying Shown as example

CHARACTERISTICS

ယ

 \sim

-Mass

BASIC SERIES:

SHELL SIZE : 25

SHELL TYPE : Square Flange Receptacle

PLATING : X = Without Plating

Н

CONTACT TYPE : Standard Crimp Contact

-Standard : Based on MIL-DTL-38999 Series III

2	-Shell Material	: Composite				
	-Shell Plating	: Without Plating				
	-Insulator	: Thermoplastic				
	-Contacts	: Copper Alloy				
	-Seals & Grommet	: Silicon Elastomer				
-Contact Plating -Durability		: Gold over copper Alloy 0.8 μ m minimum				
		: 500 Mating cycles				
	-Delivered without Souriau contacts					
	-Temperature Range	-65℃ to +175℃				
	-Salt Spray	: 2000 hours				


: 50.3 g ± 10%

8D 0

G

25

Connector dimension				
Dim	Nominal			
Р	3.91±0.2			
РР	6.15±0.2			
R1	38.1			
R2	34.93			
S	46±0.3			
V	20.07+0/-1.25			
W	2.1/3.2			
Z	31.5 Max			
VV THREAD	M37x1-6g			



0		ω	Þ		,			
LAYOUT SHOWN AS EXAMPLE								
SOURIAU shall not be liable for any non-conformity or damage due to a use of the Products which does not comply with the Specifications issued by either of the Parties or by a third party (professional recommendation, technical notice.)								
FR Not Listed								
PN: 8D025X43SEL								
First Release								
Latest modificatio Date:	n - by		CUSTOMER DRAWING	MOD N°				
Composite Receptacle 8D series								
$\Rightarrow \bigcirc$	General linear Tolerances: ±		NPRDS / PROJECT 859		1			
WWW.SOURIAU.COM This document is the property of SOURIAU it must not be reproduced or communicated without permission								
	SOURIAU I			SHEET				
С	8D025X43	BSEL-C	A	1/2	J			

r	т	Q	ار (m	D	0	
		Contact Layout				Panel C	utout
4	-	$\begin{array}{c} & & \\$			Ā	SQUARE FLANGE RECEPTACLE (TYPE 0) REAR MOUNTING	
	B + 203 (5.16) C + 324 (8.23) D + 4.42 (10.77) E + 493 (12.52) F + 531 (13.49) G + 531 (13.49) H + 493 (12.52) J + 424 (10.77) K + 323 (2.52)	Y-axis (mm) Contact position ID X-axis (mm) Y-axis (mm) +531 (13.49) Z -069 (1.75) +.531 (13.49) +495 (12.57) a +.172 (4.37) +.534 (8.74) +425 (12.57) a +.172 (4.37) +.534 (8.74) +228 (6.55) +.172 (4.37) +.344 (8.74) 072 (4.37) +206 (5.21) d +.344 (8.74) 172 (4.37) -069 (1.75) g +.172 (4.37) 344 (8.74) -005 (5.21) g 172 (4.37) 344 (8.74) -205 (5.21) g 172 (4.37) 344 (8.74) -205 (6.21) g 172 (4.37) 344 (8.74) -205 (6.21) g 344 (8.74) 172 (4.37) -326 (8.28) h 344 (8.74) 172 (4.37) -326 (8.28) h 344 (8.74) 070 (0.00) (0.00)			A E E	ØT.	2
ω	V493 (12.52) W424 (10.77) X324 (8.23)	$\begin{array}{cccccccccccccccccccccccccccccccccccc$				Dim ØA ØAA R1 ØT	
	size no. cont 25 -43 2	ber of Size Service Contact Iocation Supersedes contacts rating <u>location</u> <u>a.b.c.d.e.f.g.h.k.m</u> <u>n.p.g.f.s.lu.v.w.x</u> MS20057-43	-				
						SOURIAU shall not be liable fo due to a use of the Product the Specifications issued by eith (professional recomme	ts whi her of
N						PN: 8D02	FR
					A 09-10-2	2016 First Release	
					Designed By:	E Latest modification - by Date:	
					TITLE	Сотро	site
_					SCALE NA	General line Tolerances ±	
					SOURIA	WWW.SOURIA	J.C(
					FORMAT A3	SOURI/ 8D025	
l	Н	G	F	E	D	C	

