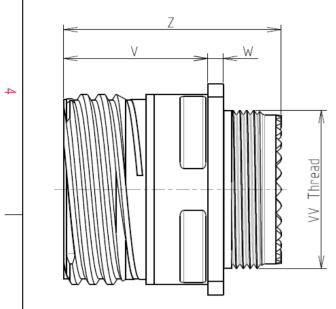
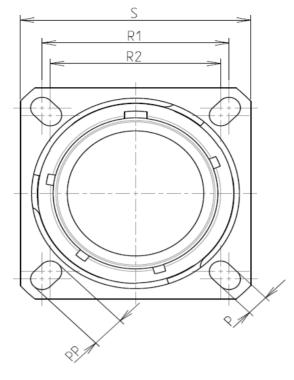
Ŧ	۵	н г	m	0	







LAYOUT SHOWN AS

Keying Shown as example

CHARACTERISTICS

-Salt Spray

BASIC SERIES:

SHELL SIZE : 25

SHELL TYPE : Square Flange Receptacle

PLATING : X = Without Plating

Н

CONTACT TYPE : Standard Crimp Contact

-Mass

ယ

 \sim

-Standard : Based on MIL-DTL-38999 Series III

-Shell Material	: Composite
-Shell Plating	: Without Plating
-Insulator	: Thermoplastic
-Contacts	: Copper Alloy
-Seals & Grommet	: Silicon Elastomer
-Contact Plating	: Gold over copper Alloy $0.8 \mu m$ minimum
-Durability	: 500 Mating cycles
-Delivered with Souriau	contacts and Accessories
-Temperature Range	: -65℃ to +175℃

: 2000 hours

: 77 g ± 10%

8D 0

G

25

Х

11

В

F

А

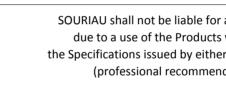
Connector dimension			
Dim	Nominal		
Р	3.91±0.2		
PP	6.15±0.2		
R1	38.1		
R2	34.93		
S	46±0.3		
V	20.07+0/-1.25		
W	2.1/3.2		
Z	31.5 Max		
VV THREAD	M37x1-6g		


ORIENTATION : A

CONTACT LAYOUT : 25-11

CONTACT TYPE : SOCKET(500 Matings)

Е





							1
	Ξ			A			
							4
AS EXA	AMPLE						3
s whic er of t ndatio untry FR	non-conformit ch does not co he Parties or b on, technical n Jurisd	mply wit by a thirc otice.)	h I party Control Li	ist			2
							_
		CUSTO	OMER DR	AWING	IV	10D N°	
site Receptacle 8D series							
ar :		NPF	RDS / PRO	JECT			
		Tł	859	t is the pror	pertv	of	1
This document is the property of SOURIAU it must not be reproduced or communicated without permission							
UDRG N° SHEET							
X1	1BA-C					1/2	
	В			А			

	Ŧ	۵	п п	m	D	0
		Contact Layout				Panel Cutou
4					Σ.	SQUARE FLANGE RECEPTACLE (TYPE 0) REAR MOUNTING
	Contact position ID Local A .000 (0.00) B +304 (7.72) C +.431 (10.95) D +.304 (7.72) E +.000 (0.00) F 304 (7.72)	Contacts (Insert arrangement 25-11) Location Y-axis Y-axis (mm) Contact position ID Location ''.431 (10.95) O -431 (10.95) -000 (0.00) +.304 (7.72) H -304 (7.72) +304 (7.72) +.000 (0.00) J +000 (0.00) -150 (4.06) 304 (7.72) K +009 (2.34) -160 (4.06) 304 (7.72)			¥	ØT ØA
ω	NOTES: 1. All dimensions are true 2. Front face of pin insert Shell Arrangement no. 25 -11	position. shown. Number of Size contacts rating location 9 10 N AB,C,D,E,F, 9 20 LK				Dim ØA ØAA R1 ØT
	1					
						SOURIAU shall not be liable for an due to a use of the Products wh the Specifications issued by either or (professional recommendat
М						PN: 8D025
_					A 08-10-2 ISS DATE Designed By:	016 First Release
					SCALE	Composite General linear
<u> </u>					NA	Tolerances:
					SOURIA	U WWW.SOURIAU.C
					FORMAT A3	SOURIAU 8D025X2
l	Н	G	F	E	D	C

