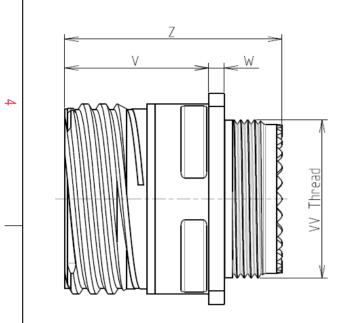
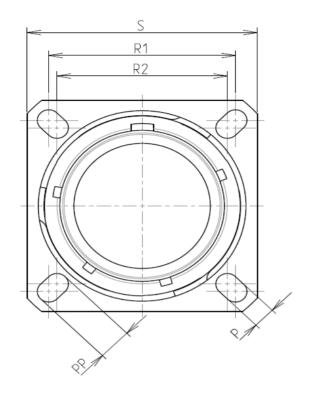
		Ŧ	۵	п	m		0
--	--	---	---	----------	---	--	---







LAYOUT SHOWN AS

Keying Shown as example

CHARACTERISTICS

ယ

 \sim

-Mass

BASIC SERIES:

SHELL SIZE : 21

SHELL TYPE : Square Flange Receptacle

PLATING : Z = Black Zinc Nickel

Н

CONTACT TYPE : Standard Crimp Contact

-Standard : Based on MIL-DTL-38999 Series III

-Shell Material	: Aluminium
-Shell Plating	: Black Zinc Nickel
-Insulator	: Thermoplastic
-Contacts	: Copper Alloy
-Seals & Grommet	: Silicon Elastomer
-Contact Plating	: Gold over copper Alloy $0.8 \mu m$ minimum
-Durability	: 500 Mating cycles
-Delivered with Souriau	contacts and Accessories
-Temperature Range	-65°C to +175°C
-Salt Spray	: 500 hours

: 65.18 g ± 10%

8D 0

G

21

Ζ

75

В

F

Е

Connector dimension				
Dim	Nominal			
Р	3.25±0.2			
PP	4.93±0.2			
R1	31.75			
R2	29.36			
S	39.7±0.3			
V	20.07+0/-1.25			
W	2.1/3.2			
Z	31.5 Max			
VV THREAD	M31x1-6g			


ORIENTATION : E

CONTACT LAYOUT : 21-75

CONTACT TYPE : SOCKET(500 Matings)

Е

SOURIAU shall not be liable for a due to a use of the Products the Specifications issued by either (professional recommend



1Z75BE MOD N° CUSTOMER DRAWING UM Receptacle 8D series							
Image: Sexample 3 any non-conformity or damage which does not comply with ro of the Parties or by a third party dation, technical notice.) 2 Imty	σ	J		A			
any non-conformity or damage which does not comply with prof the Parties or by a third party dation, technical notice.) Intry Jurisdiction & Control List R Not Listed 1Z75BE MOD N° CUSTOMER DRAWING UM Receptacle 8D series MOD N° CUSTOMER DRAWING UM Receptacle 8D series MOD N° CUSTOMER DRAWING MOD N° MOD N°						4	
which does not comply with or of the Parties or by a third party dation, technical notice.) Intry Jurisdiction & Control List R Not Listed MOD N° IZ75BE MOD N° CUSTOMER DRAWING Image: A state of the property of source or communicated without permission I.COM This document is the property of source or communicated without permission I.ODRG N° SHEET 1/2	AS EXAMPLE					3	
IZ75BE 2 MOD N° MOD N° CUSTOMER DRAWING um Receptacle 8D series ar NPRDS / PROJECT 859 I.COM This document is the property of SOURIAU it must not be reproduced or communicated without permission AU DRG N° Z75BE-C	which doe of the Par adation, tec	s not com rties or by hnical not	ply with a third par ice.)				
MOD N° CUSTOMER DRAWING UM Receptacle 8D series Ir NPRDS / PROJECT 859 1 COM This document is the property of SOURIAU it must not be reproduced or communicated without permission NU DRG N° SHEET 1/2	R					2	
CUSTOMER DRAWING um Receptacle 8D series ur NPRDS / PROJECT 859 859 U.COM This document is the property of SOURIAU it must not be reproduced or communicated without permission U.COM SHEET 1/2	1Z75BE						
CUSTOMER DRAWING um Receptacle 8D series ur NPRDS / PROJECT 859 859 U.COM This document is the property of SOURIAU it must not be reproduced or communicated without permission U.COM SHEET 1/2							
INPRDS / PROJECT 859 1 COM This document is the property of SOURIAU it must not be reproduced or communicated without permission SHEET 1/2 1			CUSTOME	R DRAWING	MOD N°		
859 1 This document is the property of SOURIAU it must not be reproduced or communicated without permission NU DRG N° ST5BE-C	um Receptacle 8D series						
This document is the property of SOURIAU it must not be reproduced or communicated without permission 1 UDRG N° SHEET Z75BE-C 1/2	ar						
it must not be reproduced or communicated without permission UDRG N° Z75BE-C	This document is the property of						
Z75BE-C 1/2	.COM it must not be reproduced or						
	_			Δ	1/2	J	
	L	,	I	~			

