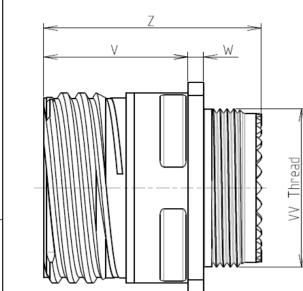
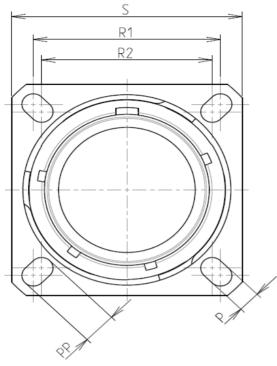

Ŧ	D G	п	m	D	0







CHARACTERISTICS

-Salt Spray

BASIC SERIES:

SHELL SIZE : 21

SHELL TYPE : Square Flange Receptacle

PLATING : K = Passivated

Н

CONTACT TYPE : Standard Crimp Contact

4

ω

 \mathbf{N}

-Standard : Based on MIL-DTL-38999 Series III

-Shell Material : Stainless Steel -Shell Plating : Passivated -Insulator : Thermoplastic -Contacts : Copper Alloy : Silicon Elastomer -Seals & Grommet : Gold over copper Alloy -Contact Plating -Durability : 500 Mating cycles -Delivered with Souriau contacts and Accessories -Temperature Range : -65°C to +200°C

: 500 hours

8D 0

G

			1								,
	п	m		D		0		₽		A	_
VV Thread		S R1 R2 V V V V V V V V V V V V V V V V V V				LAY	OUT SHOWN AS	S EXAMPLE			4
	Keving Show	n as example									
	Keying Show	Connector dimension	-								
oy 0.8µm minimum ies		Dim Nominal P 3.25±0.2 PP 4.93±0.2 R1 31.75 R2 29.36 S 39.7±0.3 V 20.07+0/-1.25 W 2.1/3.2 Z 31.5 Max VV THREAD M31x1-6g				due to a use o Specifications (professio	of the Products issued by either	R	mply with y a third party		2
				A 02-11-2	016 First F	elease					
				ISS DATE Designed By:	E Lat	est modificatio Date:	n - by		CUSTOMER DRAW	MOD N°	╄
				TITLE			Stainless S	iteel Recepta			
- 21 K	42 S C			SCALE		\bigcirc	General linear Tolerances: ±	r	NPRDS / PROJEC 859	CT	-
	ORIENTATION : C CONTACT TYPE : SOCKET(500 Matings)		SOURIAU WWW.SOURIAU.COM		This document is SOUR it must not be r communicated wit	RIAU reproduced or					
		CONTACT LA	YOUT : 21-42	FORMAT A3				U DRG N° K42SC-C		SHEET	
à	F	E		D		С		B		A	L
			V								

_	т	۵	וד	т	D		0	
		Contact Layout					Ра	inel Cutou
4	(42 •				SQUARE FLANGE REA	RECEPTACLE (TYPE 0) R MOUNTING	
	Ctc A B	2#4 Power 21-42 X Y 0 6.19 0 -6.19					ØA	<u>17</u>
ω							Dim ØA ØAA R1 ØT	
	L							
						d	IRIAU shall not be liab lue to a use of the Pro pecifications issued by (professional reco	oducts wh y either of
N								Country FR
							PN: 8[D021k
					A C	2-11-2016 First Rele	ease modification - by	
_					Designed		Date:	
					т	ITLE	Stainl	ess Ste
_					SCALE		Toler	al linear rances: ±
					SOL	IRIAU	WWW.SOUR	RIAU.C
					FORMA A3			IRIAU 021K4
L	Н	G	F	E	D		C	

