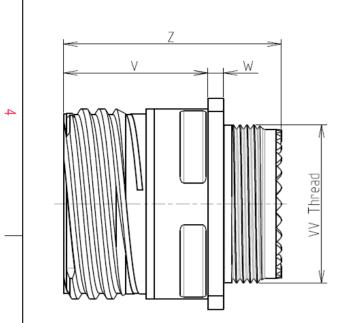
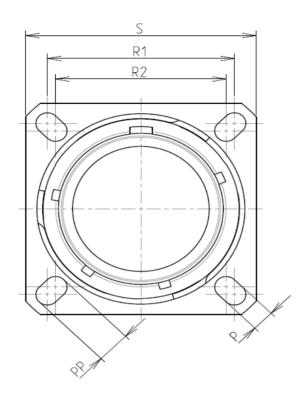

Ŧ	Q	الت	m	0







LAYOUT SHOWN AS

Keying Shown as example

CHARACTERISTICS

-Mass

BASIC SERIES:

SHELL SIZE : 19

SHELL TYPE : Square Flange Receptacle

PLATING : K = Passivated

Н

CONTACT TYPE : Standard Crimp Contact

ယ

-Standard : Based on MIL-DTL-38999 Series III

	-Shell Material	: Stainless Steel			
	-Shell Plating	: Passivated			
	-Insulator	: Thermoplastic			
	-Contacts	: Copper Alloy			
	-Seals & Grommet	: Silicon Elastomer			
2	-Contact Plating	: Gold over copper Alloy 0.8µm minimum			
	-Durability	: 500 Mating cycles			
	-Delivered without Souriau contacts				
	-Temperature Range	65°C to +200°C			
	-Salt Spray	: 500 hours			

: 73.45 g ± 10%

8D 0

G

19

К

11

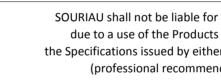
S


F

L А

Connector dimension				
Dim	Nominal			
Р	3.25±0.2			
PP	4.93±0.2			
R1	29.36			
R2	26.97			
S	36.5±0.3			
V	20.83+0/-1.25			
W	2.1/2.5			
Z	31.5 Max			
VV THREAD	M28x1-6g			

Е





	Φ		Þ			
					4	
AS EXAM	ADLE				3	
which er of the idation, untry FR	does not co e Parties or b , technical n	by a third part			2	
				MOD N°		
Steel	CUSTOMER DRAWING eel Receptacle 8D series NPRDS / PROJECT 859					
	COM This document is the property of SOURIAU it must not be reproduced or communicated without permission					
	RG N° SAL-C			SHEET 1/2		
	В		A		J	

