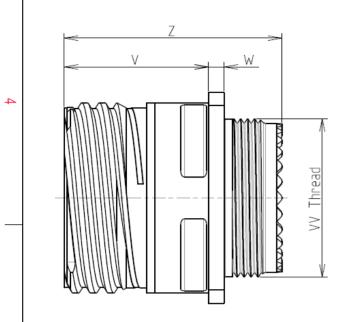
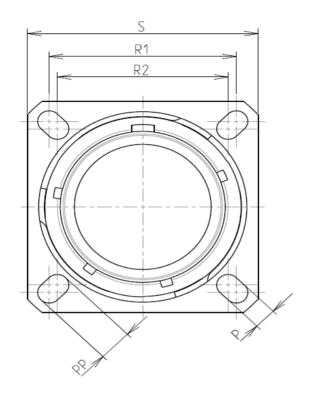
| Ŧ | ۵ | П | m | D | 0 |
|---|---|---|---|---|---|
| | | | | | |







LAYOUT SHOWN AS

Keying Shown as example

ΙL

Е

CHARACTERISTICS

ယ

 \sim

-Mass

BASIC SERIES:

SHELL SIZE : 17

Н

SHELL TYPE : Square Flange Receptacle

CONTACT TYPE : Standard Crimp Contact

PLATING : W = Olive drab Cadmium

-Standard : Based on MIL-DTL-38999 Series III

| ł | -Shell Material | : Aluminium | |
|---|-------------------------------------|--|--|
| | -Shell Plating | : Olive drab Cadmium | |
| | -Insulator | : Thermoplastic | |
| | -Contacts | : Copper Alloy | |
| | -Seals & Grommet | : Silicon Elastomer | |
| | -Contact Plating | : Gold over copper Alloy $0.8 \mu m$ minimum | |
| | -Durability | : 500 Mating cycles | |
| | -Delivered without Souriau contacts | | |
| | -Temperature Range | : -65°C to +175°C | |
| | -Salt Spray | : 500 hours | |
| | | | |

: 28.21 g ± 10%

8D 0

G

17

W

06

S

F

| Connector dimension | | | | |
|---------------------|---------------|--|--|--|
| Dim | Nominal | | | |
| Р | 3.25±0.2 | | | |
| PP | 4.93±0.2 | | | |
| R1 | 26.97 | | | |
| R2 | 24.61 | | | |
| S | 33.3±0.3 | | | |
| V | 20.83+0/-1.25 | | | |
| W | 2.1/2.5 | | | |
| Z | 31.5 Max | | | |
| VV THREAD | M25x1-6g | | | |

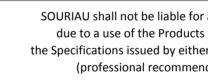
Delivered W/O Contacts

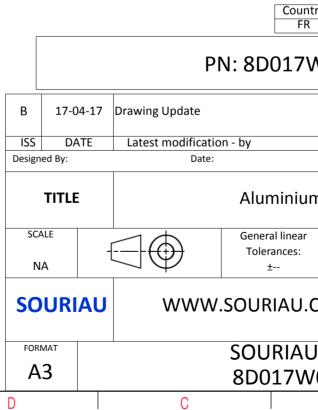
CONTACT LAYOUT : 17-06

CONTACT TYPE : SOCKET(500 Matings)

Е

ORIENTATION : E





| | Φ | | A | | | | | |
|------------|--|---|-----------|--------|---|--|--|--|
| | | | | | | | | |
| | | | | | | | | |
| | | | | | | | | |
| - | | | | | | | | |
| | | | | | 4 | | | |
| 1 | 6 500 | | | | | | | |
| | Veryes Veryes Veryes Veryes Veryes | 7 | | | | | | |
| | - | | | | | | | |
| | 1000 | | | | | | | |
| | | | | | | | | |
| 6 | | 1 | | | | | | |
| | 1 | | | | | | | |
| S EXA | MPLE | | | | 3 | | | |
| | | | | | | | | |
| | | | | | | | | |
| | | | | | | | | |
| | | | | | | | | |
| | non-conformit h does not co | | | | | | | |
| | of the Parties or by a third party | | | | | | | |
| | ation, technical notice.) | | | | | | | |
| Intry R | y Jurisdiction & Control List Not Listed | | | | | | | |
| 7\\// | | | | | | | | |
| | W06SEL | | | | | | | |
| | | | | | | | | |
| | 1 | | | MOD N° | | | | |
| | | CUSTOME | R DRAWING | | | | | |
| um | m Receptacle 8D series | | | | | | | |
| ar | NPRDS / PROJECT | | | | | | | |
| | 859 | | | | | | | |
| | This document is the property of SOURIAU | | | | | | | |
| I.COM | | it must not be reproduced or communicated without permission | | | | | | |
| U [| DRG N° | | | SHEET | | | | |
| | V06SEL-C 1/2 | | | | | | | |
| BA | | | | | | | | |
| | | | | | | | | |

