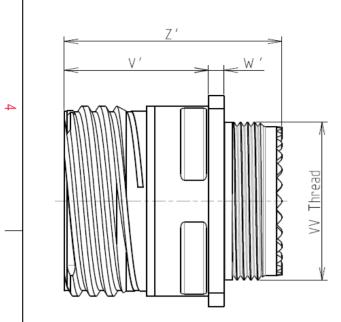

T	G	т	т	D	0







Keying Shown as example

CHARACTERISTICS

BASIC SERIES:

SHELL SIZE : 17

Н

SHELL TYPE : Square Flange Receptacle

CONTACT TYPE : Standard Crimp Contact

PLATING : J = Olive drab Cadmium

ယ

 \sim

-Standard : Based on MIL-DTL-38999 Series III

-Shell Material	: Composite				
-Shell Plating	: Olive drab Cadmium				
-Insulator	: Thermoplastic				
-Contacts	: Copper Alloy				
-Seals & Grommet	: Silicon Elastomer				
-Contact Plating	: Gold over copper Alloy 0.8µm minimum				
-Durability	: 500 Mating cycles				
-Delivered without Souriau contacts					
-Temperature Range	: -65°C to +175°C				
-Salt Spray	: 2000 hours				

8D 0

G

17

J

20


S

F

L А

Dim	Nominal		
P	3.25±0.2		
PP	4.93±0.2		
R1	26.97		
R2	24.61		
S	33.3±0.3		
V'	19.5+1.4/-0		
W'	2.1/3.65		
Z'	32 Max		
/V THREAD	M25x1-6g		

Е



D

Image: Solution of the products which does not comply with the Specifications issued by either of the Parties or by a third party (professional recommendation, technical notice) 3 Image: Solution of the Products which does not comply with the Specifications issued by either of the Parties or by a third party (professional recommendation, technical notice) 3 Image: Solution of the Products which does not comply with the Specifications issued by either of the Parties or by a third party (professional recommendation, technical notice) 3 Image: Solution of the Products which does not comply with the Specifications issued by either of the Parties or by a third party (professional recommendation, technical notice) 3 Image: Solution of the Products which does not comply with the Specifications issued by either of the Parties or by a third party (professional recommendation, technical notice) 3 Image: Solution of the Products which does not comply with the Specifications issued by either of the Parties or by a third party (professional recommendation, technical notice) 3 Image: Solution of the Product of the Parties or by a third party (professional recommendation, technical notice) 3 Image: Solution of the Product of the Parties or by a third party (professional recommendation, technical notice) 3 Image: Solution of the Parties or by a third party (professional recommendation, technical notice) 3 Image: Solution of the Parties or by a third party (professional recommendation, technical notice) 3 Image: Solu	0		σ	1	A		
LAYOUT SHOWN AS EXAMPLE SOURIAU shall not be liable for any non-conformity or damage due to a use of the Products which does not comply with the Specifications issued by either of the Parties or by a third party (professional recommendation, technical notice.) 2 Image: Specification is control tist FR 2 Durisdiction & Control List FR 2 Not Listed 2 PN: 8D017J2OSAL awing Update Latest modification - by MOD N° Date: CUSTOMER DRAWING Composite Receptacle 8D series This document is the property of SOURIAU WWW.SOURIAU.COM SOURIAU DRG N° 8D017J2OSAL-C							4
due to a use of the Products which does not comply with the Specifications issued by either of the Parties or by a third party (professional recommendation, technical notice.) 2 <u> <u> </u></u>	LAYOUT SHOWN AS EXAMPLE					3	
Latest modification - by MOD N° Date: CUSTOMER DRAWING Composite Receptacle 8D series Image: Series	due to a use of the Products which does not comply with the Specifications issued by either of the Parties or by a third party (professional recommendation, technical notice.) Country Jurisdiction & Control List FR Not Listed					2	
Composite Receptacle 8D series Image: General linear Tolerances: NPRDS / PROJECT Image: t 859 Image: t This document is the property of SOURIAU Image: transport of tra	rawing Update Latest modification - by MOD N°						
Tolerances: 859 ± This document is the property of SOURIAU it must not be reproduced or communicated without permission SOURIAU DRG N° SHEET 1/2							
WWW.SOURIAU.COM SOURIAU it must not be reproduced or communicated without permission SOURIAU DRG N° SHEET 8D017J20SAL-C 1/2	$] \bigoplus$	Tolerances:			859	perty of	1
8D017J20SAL-C 1/2	WWW.SOURIAU.COM SOURIAU it must not be reproduced or communicated without permission						
C B A							
	C		В		А		

ſ	Ŧ	۵	П	п		C
4	(Contact Layout			50	Panel Cuto
		4#12 16#22D 17-20			V	
ω	Ctc A B C D 1 2 3 4	X Y 0 5.51 3.17 0 0 -5.51 -3.17 0 4.16 7.06 4.29 4.29 7.11 4.03 8.05 1.4				Max. thickness panel for receptacle: Type 0: front m
	5 6 7 8	8.05 -1.4 7.11 -4.03 4.29 -4.29 4.16 -7.06				SOURIAU shall not be liable for a due to a use of the Products v
М	9 10 11 12 13 14	-4.16 -7.06 -4.29 -4.29 -7.11 -4.03 -8.05 -1.4 -8.05 1.4 -7.11 4.03				the Specifications issued by either (professional recommend Coun FR PN: 8D017
_	15 16	-4.29 4.29 -4.16 7.06			B 10-04-17 ISS DATE Designed By:	Drawing Update Latest modification - by Date:
-					TITLE SCALE NA	General linear Tolerances:
		G	F		FORMAT A3	WWW.SOURIAU. SOURIAU 8D017J C
	Н	I G		E		U

