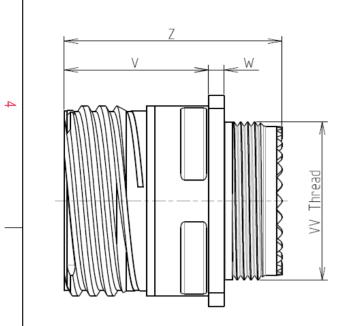
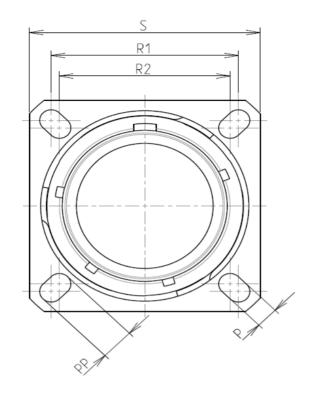

T	۵	П	m	O







LAYOUT SHOWN AS

Keying Shown as example

CHARACTERISTICS

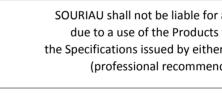
ယ


 \sim

-Standard : Based on MIL-DTL-38999 Series III

-Shell Material	: Aluminium		
-Shell Plating	: Nickel		
-Insulator	: Thermoplastic		
-Contacts	: Copper Alloy		
-Seals & Grommet	: Silicon Elastomer		
-Contact Plating	: Gold over copper Alloy 0.8µm minimum		
-Durability	: 500 Mating cycles		
-Delivered without Souriau contacts			
-Temperature Range	: -65°C to +200°C		
-Salt Spray	: 48 hours		

Connector dimension		
Dim	Nominal	
Р	3.25±0.2	
РР	4.93±0.2	
R1	26.97	
R2	24.61	
S	33.3±0.3	
V	20.83+0/-1.25	
W	2.1/2.5	
Z	31.5 Max	
VV THREAD	M25x1-6g	





: 48 hours 8D 0 BASIC SERIES: 17 22 Ρ В ΙL F SHELL TYPE : Square Flange Receptacle Delivered W/O Contacts CONTACT TYPE : Standard Crimp Contact **ORIENTATION : B** SHELL SIZE : 17 CONTACT TYPE : PIN(500 Matings) PLATING : F = Nickel CONTACT LAYOUT : 17-22 G F Н Е

MOD N° CUSTOMER DRAWING minium Receptacle 8D series al linear rances: t RIAU.COM This document is the property of SOURIAU it must not be reproduced or communicated without permission							
Image: Second		σ		А			
Image: Second							
Image: Second							
Image: Second			•			4	
Dele for any non-conformity or damage oducts which does not comply with y either of the Parties or by a third party mmendation, technical notice.) 		P	2			4	
Dele for any non-conformity or damage oducts which does not comply with y either of the Parties or by a third party mmendation, technical notice.) 		[* [F					
Dele for any non-conformity or damage oducts which does not comply with y either of the Parties or by a third party mmendation, technical notice.) 			J.				
Dele for any non-conformity or damage oducts which does not comply with y either of the Parties or by a third party mmendation, technical notice.) 							
Dele for any non-conformity or damage oducts which does not comply with y either of the Parties or by a third party mmendation, technical notice.) 							
Dele for any non-conformity or damage oducts which does not comply with y either of the Parties or by a third party mmendation, technical notice.) 							
bould the which does not comply with y either of the Parties or by a third party mmendation, technical notice.) 2 	OWN AS EXA	MPLE				3	
bould the which does not comply with y either of the Parties or by a third party mmendation, technical notice.) 2 							
bould the which does not comply with y either of the Parties or by a third party mmendation, technical notice.) 2 							
veither of the Parties or by a third party mmendation, technical notice.) Country Jurisdiction & Control List FR Not Listed 2 0017F22PBL MOD N° Customer DRAWING minium Receptacle 8D series al linear NPRDS / PROJECT rances: t 859 t This document is the property of SOURIAU it must not be reproduced or communicated without permission RIAU DRG N° SHEET 1/2	ble for any i	non-conformi	ty or damage]		
Country Jurisdiction & Control List 2 Not Listed 2 O017F22PBL MOD N° MOD N° MOD N° CUSTOMER DRAWING MOD N° minium Receptacle 8D series 859 al linear rances: 859 t- This document is the property of SOURIAU it must not be reproduced or communicated without permission SHEET 1/2 RIAU.COM SHEET 1/2	y either of t	he Parties or I	by a third party				
FR Not Listed 2 0017F22PBL MOD N° MOD N° CUSTOMER DRAWING minium Receptacle 8D series al linear NPRDS / PROJECT rances: 859 t This document is the property of SOURIAU it must not be reproduced or communicated without permission 1 RIAU DRG N° SHEET 1/2							
MOD N° CUSTOMER DRAWING minium Receptacle 8D series al linear rances: t RIAU.COM RIAU DRG N° D17F22PBL-C							
CUSTOMER DRAWING minium Receptacle 8D series al linear rances: ± 859 this document is the property of SOURIAU it must not be reproduced or communicated without permission RIAU DRG N° SHEET 017F22PBL-C 1/2	D017F22PBL						
CUSTOMER DRAWING minium Receptacle 8D series al linear rances: ± 859 this document is the property of SOURIAU it must not be reproduced or communicated without permission RIAU DRG N° SHEET 017F22PBL-C 1/2							
al linear rances: NPRDS / PROJECT t= 859 1 RIAU.COM This document is the property of SOURIAU it must not be reproduced or communicated without permission 1 RIAU DRG N° SHEET 1/2 017F22PBL-C 1/2			CUSTOMER DI		MOD N°		
al linear rances: NPRDS / PROJECT t= 859 1 RIAU.COM This document is the property of SOURIAU it must not be reproduced or communicated without permission 1 RIAU DRG N° SHEET 1/2 017F22PBL-C 1/2							
Pances: 859 1 ± This document is the property of SOURIAU it must not be reproduced or communicated without permission 1 RIAU DRG N° SHEET 1/2 017F22PBL-C 1/2							
RIAU.COM BIAU DRG N° D17F22PBL-C	rances: ±		859			1	
017F22PBL-C 1/2	RIAU.COM SOURIAU it must not be reproduced or						
				SHEET			
I B I A	017F22	_	I		1/2		
		В		A			

		۵	וד	m		0	
4		Contact Layout				SQUARE FLANGE RECEPTACLE (TYPE 0) REAR MOUNTING	Panel Cut
	Ctc A B	2#12 2#8 Triax 17-22 X Y 0 4.57 6.32 0					 ype 0: front m
ى ن	C D	0 -4.57 -6.32 0				Dim ØA ØAA R1 ØT	A
	-					SOURIAU shall not be li due to a use of the P the Specifications issued (professional rec	Products v by either
2						PN: 8	Coun FR
						04-17 Drawing Update ATE Latest modification - by Date:	
-					TITL SCALE NA	Genu Tol	uminiu neral linear olerances: ±
					FORMAT A3	SO	JRIAU. URIAU 0017F
l	Н	G	F	E	D	С	

