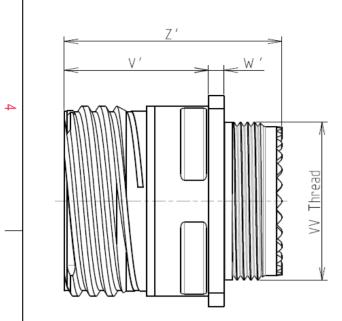

т	۵	п	m	0







LAYOUT SHOWN AS

Keying Shown as example

CHARACTERISTICS

ယ

 \sim

-Mass

BASIC SERIES:

SHELL SIZE : 15

Н

SHELL TYPE : Square Flange Receptacle

CONTACT TYPE : Standard Crimp Contact

PLATING : J = Olive drab Cadmium

-Standard : Based on MIL-DTL-38999 Series III

1	-Shell Material	: Composite			
	-Shell Plating	: Olive drab Cadmium			
	-Insulator	: Thermoplastic			
	-Contacts	: Copper Alloy			
	-Seals & Grommet	: Silicon Elastomer			
	-Contact Plating	: Gold over copper Alloy 0.8 μm minimum			
	-Durability	: 500 Mating cycles			
	-Delivered without Souriau contacts				
	-Temperature Range	: -65℃ to +175℃			
	-Salt Spray	: 2000 hours			

: 15 g ± 10%

8D 0

G

15

J

05

Ρ

F

E L

Connector dimension			
Dim	Nominal		
Р	3.25±0.2		
PP	4.39±0.2		
R1	24.61		
R2	23.01		
S	31±0.3		
V'	19.5+1.4/-0		
W'	2.1/3.65		
Ζ'	32 Max		
VV THREAD	M22x1-6g		

Delivered W/O Contacts


CONTACT LAYOUT : 15-05

CONTACT TYPE : PIN(500 Matings)

Е

ORIENTATION : E

SOURIAU shall not be liable for due to a use of the Products the Specifications issued by either (professional recommend



	Φ		A			
					4	
AS EXA	AMPLE				3	
whice er of t idatio untry R	non-conformit h does not co he Parties or b n, technical n Jurisd	mply with by a third par			2	
				MOD N°		
site	customer drawing e Receptacle 8D series					
ar	NPRDS / PROJECT 859					
.COM This document is the property of SOURIAU it must not be reproduced or communicated without permission						
U DRG N° SHEET J05PEL-C 1/2						
	В		А		1	

ſ	工	െ	н т	m	D	0
		Contact Layout				Panel Cutou
4	Cont	$ \begin{array}{c} & & & \\ & & & \\ & & & \\ & & & \\ & & & \\ & & & \\ & & & \\ & & & \\ & & & \\ \hline \\ \\ & & & \\ \hline \\ & & & \\ \hline \\ & & & \\ \hline \\ \\ & & \\ \hline \\ \\ \hline \\ \\ \\ \hline \\ \\ \\ \hline \\ \\ \hline \\ \\ \\ \hline \\ \\ \hline \\ \\ \hline \\ \\ \hline \\ \\ \\ \\ \hline \\ \hline \\ \hline \\ \\ \hline \\ \hline \\ \\ \hline \\ \\ \hline \\ \hline \\ \\$			ħ	SQUARE FLANGE RECEPTACLE (TYPE 0) REAR MOUNTING
	A B C D E Shell Arrangement size no. cor	X-axis Y-axis (mm) (mm) +.000 (0.00) +.100 (2.54) +.174 (4.42) +.024 (0.61) +.094 (2.39) 148 (3.76) 174 (4.42) +.024 (0.61)				ØT.
ى						Dim ØA ØAA R1 ØT
						SOURIAU shall not be liable for any due to a use of the Products wh the Specifications issued by either of (professional recommendat
N						PN: 8D015J
					A 12-10-20 ISS DATE Designed By:	116 First Release
					TITLE	Composite
<u> </u>					SCALE	General linear Tolerances: ±
					SOURIA	U WWW.SOURIAU.C
					FORMAT A3	SOURIAU 8D015J0
	Н	G	F	E	D	C

