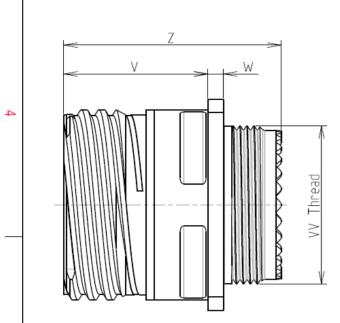
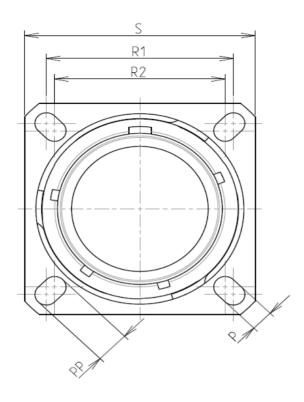

| G | П | m | C C |
|-------|---|---|-----|







LAYOUT SHOWN AS

Keying Shown as example

CHARACTERISTICS

BASIC SERIES:

SHELL SIZE : 13

PLATING : S = Nickel

Н

SHELL TYPE : Square Flange Receptacle

CONTACT TYPE : Standard Crimp Contact

ယ

-Standard : Based on MIL-DTL-38999 Series III

| - | | | | |
|---|--|--|--|--|
| | -Shell Material | : Stainless Steel | | |
| 2 | -Shell Plating | : Nickel | | |
| | -Insulator | : Thermoplastic | | |
| | -Contacts | : Copper Alloy | | |
| | -Seals & Grommet | : Silicon Elastomer | | |
| | -Contact Plating | : Gold over copper Alloy 0.8µm minimum | | |
| | -Durability | : 500 Mating cycles | | |
| | -Delivered with Souriau contacts and Accessories | | | |
| | -Temperature Range | - 65°C to +200°C | | |
| | -Salt Spray | : 500 hours | | |
| | -Mass | : 43.5 g ± 10% | | |
| | | | | |

8D 0

G

13

S

08

В

F

Е

| Dim P | Nominal |
|-----------|---------------|
| Р | |
| | 3.25±0.2 |
| PP | 4.93±0.2 |
| R1 | 23.01 |
| R2 | 20.62 |
| S | 28.6±0.3 |
| V | 20.83+0/-1.25 |
| W | 2.1/2.5 |
| Z | 31.5 Max |
| VV THREAD | M18x1-6g |


ORIENTATION : E

CONTACT LAYOUT : 13-08

CONTACT TYPE : SOCKET(500 Matings)

Е

SOURIAU shall not be liable for due to a use of the Products the Specifications issued by either (professional recomment



| | Φ | | А | | |
|---|---|------------------------------|---|----------|----------|
| | | | | | 4 |
| AS EXA | AMPLE | | | | 3 |
| s which er of t indation untry FR | non-conformit ch does not co he Parties or t on, technical n Jurisc | mply with by a third part | | | 2 |
| | I | | | MOD N° | <u> </u> |
| Stee | CUSTOMER DRAWING eel Receptacle 8D series NPRDS / PROJECT 859 | | | | |
| | | | | perty of | 1 |
| | COM This document is the property of SOURIAU it must not be reproduced or communicated without permission | | | | |
| | DRG N° | | | SHEET | |
| 350 | 8BE-C | 1 | | 1/2 | J |
| | В | | А | | |
| | | | | | |

| | | ۵ | ار (| m | D | 0 | |
|---|--|--|-----------------|---|--|--|-----------|
| | | Contact Layout | | | | Panel Cut | tout |
| 4 | | $ \begin{array}{c} & & & \\ & & & & \\ & & & \\ & & & & \\ & & & & \\ & & & & \\ & & & & \\ & & & & \\ & & & & \\ & & & & \\ & & & & \\ & & & & \\ & & & & \\ & & & & \\ & & & & \\ & & & & \\ & & & & \\ & & & & \\ & & & & \\ & & & & \\ & $ | | | Λ | SQUARE FLANGE RECEPTACLE (TYPE 0) REAR MOUNTING | |
| | Composition of the second seco | Uion X-axis (mm) Y-axis (mm) A +.065 (1.65) +.157 (3.99) B +.170 (4.32) +.000 (0.00) C +.120 (3.05) 120 (3.05) D .000 (0.00) 170 (4.32) E 120 (3.05) 120 (3.05) F 170 (4.32) +.000 (0.00) | | | کر – ب | ØA ØT | Ē |
| ယ | size no. co | mber of Size Service Contact Superseden ntacts contacts rating location 8 20 I All MS20051-8 | | | | Dim ØA ØAA R1 ØT | |
| | | | | | | SOURIAU shall not be liable for due to a use of the Products the Specifications issued by either | whi |
| 2 | | | | | | (professional recommend | ntry R |
| | | | | | A 15-10-20 ISS DATE Designed By: | 16 First Release Latest modification - by Date: | |
| - | | | | | SCALE NA | Stainless S General linear Tolerances: ± | r |
| | | | | | FORMAT A3 | J WWW.SOURIAU SOURIA 8D013 | U |
| | Н | G | F | E | D | C | |

