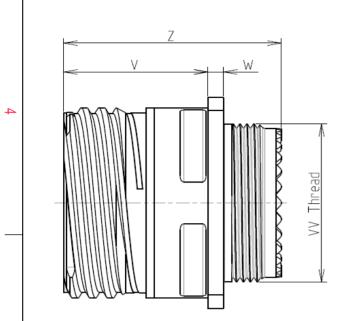
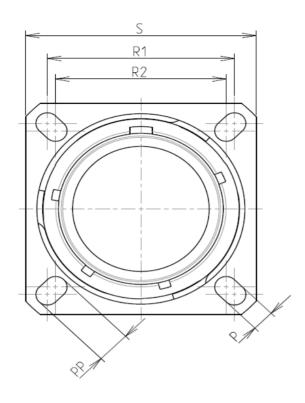

- -	G	П	m	D	O O







LAYOUT SHOWN AS

Keying Shown as example

CHARACTERISTICS

ယ

 \sim

-Mass

BASIC SERIES:

SHELL SIZE : 13

SHELL TYPE : Square Flange Receptacle

PLATING : K = Passivated

Н

CONTACT TYPE : Standard Crimp Contact

-Standard : Based on MIL-DTL-38999 Series III

-Shell Material : Stainless Steel -Shell Plating : Passivated -Insulator : Thermoplastic -Contacts : Copper Alloy -Seals & Grommet : Silicon Elastomer : Gold over copper Alloy 0.8µm minimum -Contact Plating -Durability : 500 Mating cycles -Delivered with Souriau contacts and Accessories : -65°C to +200°C -Temperature Range : 500 hours -Salt Spray

: 38.12 g ± 10%

8D 0

G

13

Κ

35

А

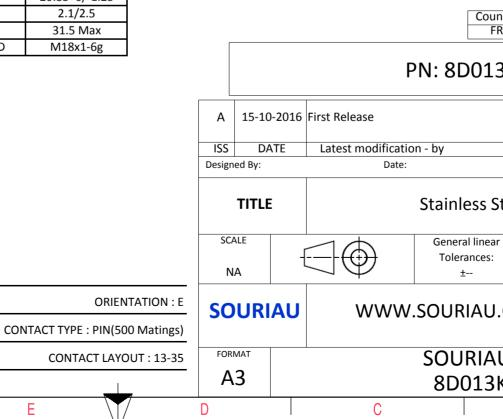
F

Е

Connector dimension Dim Nominal 3.25±0.2 Р PP 4.93±0.2 23.01 R1 20.62 R2 S 28.6±0.3 V 20.83+0/-1.25 W 2.1/2.5 31.5 Max Ζ VV THREAD M18x1-6g

Е

SOURIAU shall not be liable for due to a use of the Products the Specifications issued by either (professional recomment



	Φ		A				
					4		
AS EXA	AMPLE				3		
s whic er of t ndatio untry FR	non-conformit th does not co he Parties or to n, technical no Jurisd	mply with by a third par	ty		2		
				MOD N°			
Stee	CUSTOMER DRAWING Steel Receptacle 8D series						
	NPRDS / PROJECT 859						
J.CC	COM This document is the property of SOURIAU it must not be reproduced or communicated without permission						
	DRG N°			SHEET			
583	5AE-C			1/2	J		
	В		А				

