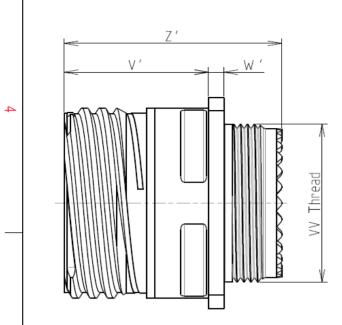
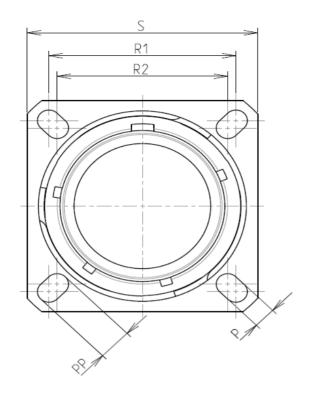

т	۵	п –	m	0







LAYOUT SHOWN AS

Keying Shown as example

ΙL

С

CHARACTERISTICS

ယ

 \sim

-Mass

BASIC SERIES:

SHELL SIZE : 13

Н

SHELL TYPE : Square Flange Receptacle

CONTACT TYPE : Standard Crimp Contact

PLATING : J = Olive drab Cadmium

-Standard : Based on MIL-DTL-38999 Series III

	-Shell Material	: Composite		
	-Shell Plating	: Olive drab Cadmium		
	-Insulator	: Thermoplastic		
	-Contacts	: Copper Alloy		
-Seals & Grommet : Silicon Elastomer				
-Contact Plating : Gold over copper Alloy 0.8µm minin		: Gold over copper Alloy $0.8 \mu m$ minimum		
	-Durability	: 500 Mating cycles		
	-Delivered without Souriau contacts			
-Temperature Range		-65℃ to +175℃		
	-Salt Spray	: 2000 hours		

: 14.1 g ± 10%

8D 0

G

13

J

35

S

F

Connector dimension					
Dim	Nominal				
Р	3.25±0.2				
PP	4.93±0.2				
R1	23.01				
R2	20.62				
S	28.6±0.3				
V'	19.5+1.4/-0				
W'	2.1/3.65				
Ζ'	32 Max				
VV THREAD	M18x1-6g				

Delivered W/O Contacts


CONTACT LAYOUT : 13-35

CONTACT TYPE : SOCKET(500 Matings)

Е

ORIENTATION : C

SOURIAU shall not be liable for due to a use of the Products the Specifications issued by either (professional recommend



σ		A					
				4			
S EXAMPLE				3			
any non-conformity or damage which does not comply with or of the Parties or by a third party adation, technical notice.)							
Intry Juriso	Jurisdiction & Control List Not Listed						
3J35SCL	J35SCL						
		N	10D N°				
	CUSTOMER D						
ite Receptac	e Receptacle 8D series						
ar :	NPRDS / PR 859	OJECT		1			
.COM This document is the property of SOURIAU it must not be reproduced or communicated without permission							
U DRG N° SHEET							
J35SCL-C		A	1/2				
-	1						

