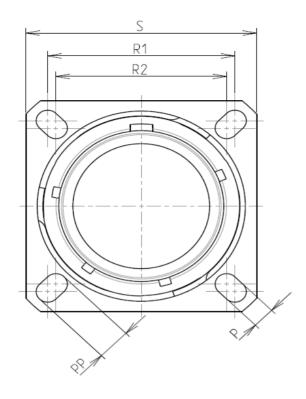
Ŧ	۵	н п	m	0







LAYOUT SHOWN AS

Keying Shown as example

CHARACTERISTICS

-Salt Spray

BASIC SERIES:

SHELL SIZE : 11

SHELL TYPE : Square Flange Receptacle

PLATING : X = Without Plating

Н

CONTACT TYPE : Standard Crimp Contact

-Mass

ယ

 \sim

-Standard : Based on MIL-DTL-38999 Series III

-Shell Material : Composite -Shell Plating : Without Plating -Insulator : Thermoplastic -Contacts : Copper Alloy -Seals & Grommet : Silicon Elastomer -Contact Plating : Gold over copper Alloy 0.8µm minimum -Durability : 500 Mating cycles -Delivered with Souriau contacts and Accessories -Temperature Range : -65°C to +175°C

: 2000 hours

: 9.3 g ± 10%

8D 0

G

11

Х

02

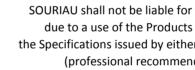
А

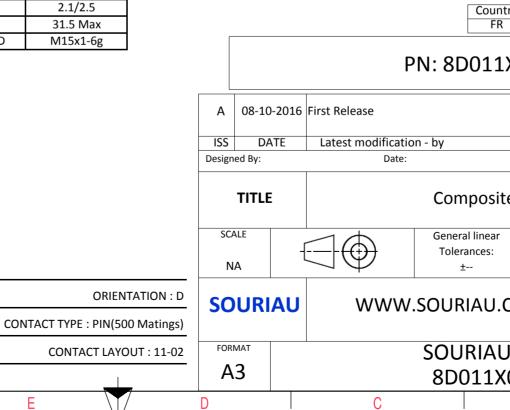
F

D

Connector dimension			
Dim	Nominal		
Р	3.25±0.2		
PP	4.93±0.2		
R1	20.62		
R2	18.26		
S	26.2±0.3		
V	20.83+0/-1.25		
W	2.1/2.5		
Z	31.5 Max		
VV THREAD	M15x1-6g		

Е





	Φ		А				
					4		
S EX4	AMPLE				3		
any non-conformity or damage which does not comply with or of the Parties or by a third party adation, technical notice.)							
untry FR	Jurisd	liction & Cont Not Listed	trol List		2		
1X02AD							
				MOD N°			
		CUSTOME	R DRAWING				
site	e Receptacle 8D series						
ar :	NPRDS / PROJECT 859						
J.COM This document is the property of SOURIAU it must not be reproduced or communicated without permission							
	DRG N°			SHEET			
	2AD-C			1/2			
	B		A		J		

ſ	т	G		П	m	D	0	
		Contact Layout						Panel Cutou
4	.× .0 (2.	+Y IB IA IA +Y +X -Y .095 (2.4imm)					SQUARE FLANGE RECEPTACL REAR MOUNTING	
	Shell Arrangement size no. 11 -2	tion X-axis Y-axis (mm) (mm) + .095 (2.41) +.000 (.00)	Contact location All				F	Dim
ω								ØA ØAA R1 ØT
	-						due to a us the Specificatio	Il not be liable for an se of the Products wh ns issued by either of ssional recommendat
N								PN: 8D011
_							10-2016 First Release DATE Latest modificat Date	2:
<u> </u>						SCALE NA	E	General linear Tolerances:
						FORMAT	RIAU WWV	V.SOURIAU.C
	Н	G		F	E	A3	C	8D011X(
	П	i G	I	Г		\bigvee	I U	1

