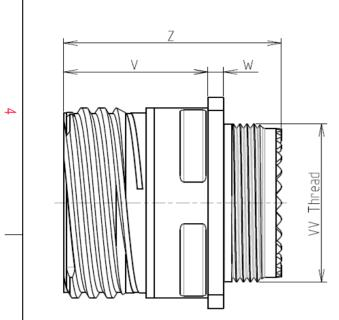
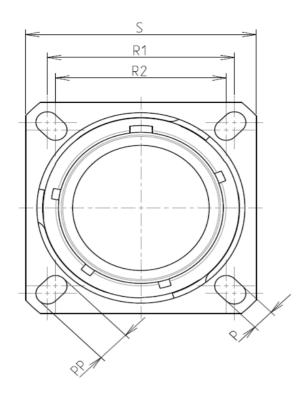
I I I I I I I I I I I I I I I I I I I	G	П	m	0







LAYOUT SHOWN AS

Keying Shown as example

CHARACTERISTICS

ယ

 \sim

-Mass

BASIC SERIES:

SHELL SIZE : 11

PLATING : S = Nickel

Н

SHELL TYPE : Square Flange Receptacle

CONTACT TYPE : Standard Crimp Contact

-Standard : Based on MIL-DTL-38999 Series III

-Shell Material : Stainless Steel : Nickel -Shell Plating -Insulator : Thermoplastic -Contacts : Copper Alloy : Silicon Elastomer -Seals & Grommet -Contact Plating : Gold over copper Alloy 0.8µm minimum -Durability : 500 Mating cycles -Delivered with Souriau contacts and Accessories : -65°C to +200°C -Temperature Range : 500 hours -Salt Spray

: 29.25 g ± 10%

8D 0

G

11

S

98

D

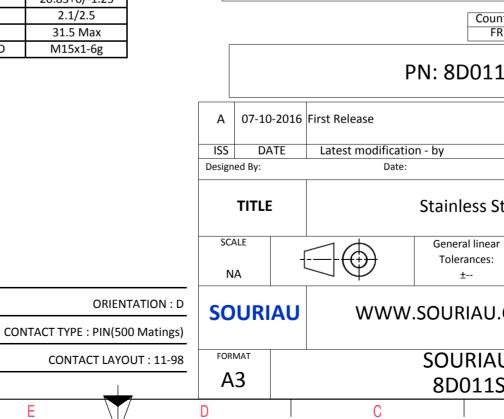
А

F

Connector dimension			
Dim	Nominal		
Р	3.25±0.2		
РР	4.93±0.2		
R1	20.62		
R2	18.26		
S	26.2±0.3		
V	20.83+0/-1.25		
W	2.1/2.5		
Z	31.5 Max		
VV THREAD	M15x1-6g		

Е

SOURIAU shall not be liable for due to a use of the Products the Specifications issued by either (professional recomment



	ω		A		
	Re				4
					3
	AMPLE				3
s whic er of t idatio	non-conformit th does not co he Parties or t on, technical n	mply with by a third par otice.)	ty		
Intry R	Jurisa	iction & Con Not Listed	troi List	1	2
159	98AD				
		CUSTONA		MOD N°	
Stee	customer drawing teel Receptacle 8D series				
ar	NPRDS / PROJECT				
			59	porty of	1
I.COM This document is the property of SOURIAU it must not be reproduced or communicated without permission					
	DRG N°			SHEET	
598	BAD-C		٨	1/2	J
	В		А		

	т	۵	ات	m		0	
		Contact Layout				P;	anel Cutou
4	-×($ \begin{array}{c} & & & \\ & A \\ & \oplus \\ & E \\ & \oplus \\ & \oplus \\ & \oplus \\ & & \oplus \\ & & \oplus \\ & & & & \\ & & & \\ & & & \\ & & & \\ & & & \\ & & & \\ & & & \\ & & & \\ & & & \\ & & & \\ & & & \\ & & & \\ & & & & \\ & & & & \\ & & & & \\ & & & & \\ & & & & \\ & & & & \\ & & & & \\ & & & & \\ $			ħ	SQUARE FLANGE RECEPTACLE (TYPE 0) REAR MOUNTING	
	Cont posit II A B C C D D E F Shell Arrangement Numb size no. Vunto cont	x +.000 (0.00) +.130 (3.30) is +.130 (3.30) +.000 (0.00) is +.065 (1.65) 113 (2.87) is 065 (1.65) 113 (2.87) is 130 (3.30) +.000 (0.00) is +.000 (0.00) +.000 (0.00)	1		۲ ۲		2 ØT
w	size no. conta 11 -98 6					Dim ØA ØAA R1 ØT	
	-					SOURIAU shall not be lia due to a use of the Pr the Specifications issued b	roducts whi
22						(professional reco	
					A 07-10-20 ISS DATE	PN: 8	D011S
					Designed By:	Date: Stain	less Ste
_					NA SOURIA		eral linear erances: ± RIAU.C
	Н	G	F	E	FORMAT A3		JRIAU 011S9
	11	· · · · · · · · · · · · · · · · · · ·	1 I			· · · · · · · · · · · · · · · · · · ·	'

