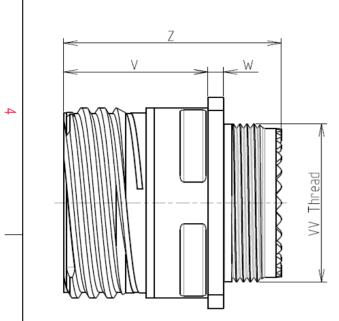
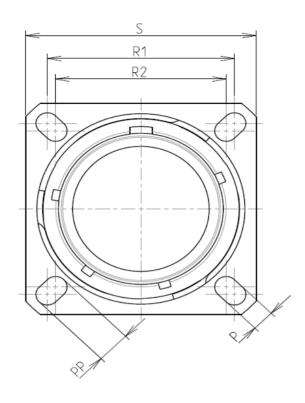

- <b>-</b>	G	П	m	D	O O







Keying Shown as example

## CHARACTERISTICS

ယ

 $\sim$ 

-Mass

BASIC SERIES:

SHELL SIZE : 11

PLATING : S = Nickel

Н

SHELL TYPE : Square Flange Receptacle

CONTACT TYPE : Standard Crimp Contact

-Standard : Based on MIL-DTL-38999 Series III

-Shell Material : Stainless Steel -Shell Plating : Nickel -Insulator : Thermoplastic -Contacts : Copper Alloy -Seals & Grommet : Silicon Elastomer : Gold over copper Alloy 0.8µm minimum -Contact Plating -Durability : 500 Mating cycles -Delivered with Souriau contacts and Accessories : -65°C to +200°C -Temperature Range : 500 hours -Salt Spray

: 28.9 g ± 10%

8D 0

G

11

S


22

А

F

В

Connector dimension Dim Nominal 3.25±0.2 Р PP 4.93±0.2 20.62 R1 18.26 R2 S 26.2±0.3 V 20.83+0/-1.25 W 2.1/2.5 31.5 Max Ζ VV THREAD



0		Φ		A		
						4
LAY	YOUT SHOWN AS EXA	MPLE				3
due to a use the Specifications (profession	not be liable for any r of the Products whic issued by either of th onal recommendatio Country FR PN: 8D011S2	h does not co he Parties or I n, technical n Jurisc	mply with by a third party	List		2
Latest modificatio	m - hv				MOD N°	
Date:	~		CUSTOMER D	RAWING		
	Stainless Stee	el Recepta	icle 8D serie	25		
$] \bigoplus$	General linear Tolerances: ±	NPRDS / PROJECT 859				1
WWW.SOURIAU.COM This document is the property of SOURIAU   it must not be reproduced or communicated without permission						
	SOURIAU		1		SHEET 1/2	
С	8D011S22	ZAB-C B		A	1/2	J
Ŭ	I	2	1	13		

4	(	Contact Layout 22*			۲ ۲	SQUARE FLANGE RECEPTACLE (TYPE 0) REAR MOUNTING
	Ctc A B C	4#22D 11-22 X Y 1.905 1.905 1.905 -1.905 -1.905 -1.905			¥	Dim
ω ·	D	-1.905 1.905	]			ØA ØAA R1 ØT
2						SOURIAU shall not be liable for due to a use of the Products the Specifications issued by either (professional recommend Cou
					A 07-10-	PN: 8D01
					ISS DAT Designed By: TITLE	Date:
-					SCALE NA SOURI/	General lineal Tolerances: ±
	Н	G	F	E	FORMAT A3 D	SOURIA 8D011
				\	V	

Т

ш

т

G

0

