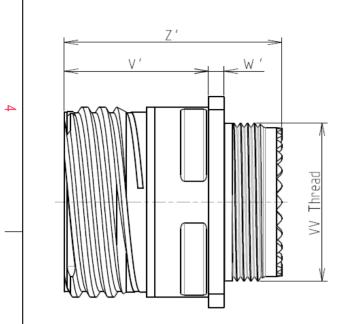
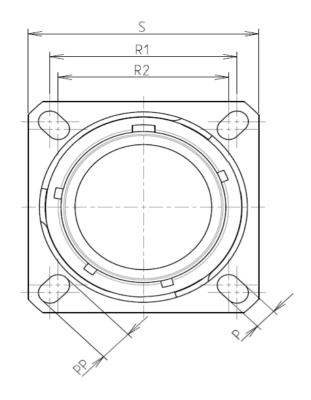

т	۵	п	m	0







LAYOUT SHOWN AS

Keying Shown as example

F

CHARACTERISTICS

ω

-Standard : Based on MIL-DTL-38999 Series III

SHELL TYPE : Square Flange Receptacle

SHELL SIZE : 11

PLATING : M = Nickel

Н

CONTACT TYPE : Standard Crimp Contact

-Shell Material	: Composite	P
-Shell Plating	: Nickel	PF R1
-		R
		S
-Contacts	: Copper Alloy	V
-Seals & Grommet	: Silicon Elastomer	W
-Contact Plating	: Gold over copper Alloy 0.8µm minimum	Z
-Durability	: 500 Mating cycles	VV TH
-Delivered with Souria	u contacts and Accessories	
-Temperature Range	65°C to +200°C	
-Salt Spray	: 2000 hours	
-Mass	: 10.1 g ± 10%	
BASIC SERIES:	8D 0 - 11 M 35 A E	
	-Shell Plating -Insulator -Contacts -Seals & Grommet -Contact Plating -Durability -Delivered with Souria -Temperature Range -Salt Spray -Mass	-Shell Plating: Nickel-Insulator: Thermoplastic-Contacts: Copper Alloy-Seals & Grommet: Silicon Elastomer-Contact Plating: Gold over copper Alloy 0.8μm minimum-Durability: 500 Mating cycles-Delivered with Souris·································

G

Connector dimension			
Dim	Nominal		
Р	3.25±0.2		
PP	4.93±0.2		
R1	20.62		
R2	18.26		
S	26.2±0.3		
۷'	19.5+1.4/-0		
W'	2.1/3.65		
Ζ'	32 Max		
VV THREAD	M15x1-6g		


ORIENTATION : E

CONTACT TYPE : PIN(500 Matings)

Е

CONTACT LAYOUT : 11-35

SOURIAU shall not be liable for a due to a use of the Products the Specifications issued by either (professional recommend



σ		A			
				4	
AS EXAMPLE				3	
r any non-conformi s which does not co er of the Parties or ndation, technical r untry Juriso FR 1M35AE	omply with by a third party			2	
	CUSTOMER	DRAWING	MOD N°		
ite Receptacle 8D series					
ar :	NPRDS / PROJECT 859				
J.COM This document is the property of SOURIAU it must not be reproduced or communicated without permission					
U DRG N°			SHEET 1/2		
M35AE-C B		A	1/2	J	
_	•				

		۵	וד		D	0
		Contact Layout				Panel Cutout
4	-3	$ \begin{array}{c} & & & & & \\ & & & & \\ & & & & \\ & & & \\ & & & \\ & & & & \\ & & & \\ & & & \\ & & & \\ & & & \\ & & & \\ & & & \\ & & & \\ & & & \\ & & & \\ & & & \\ & & & \\ & & & & \\ & & & \\ & & & \\ & & & \\ & & & \\ & & & \\ & & & \\ & & & \\ & $			A	SQUARE FLANGE RECEPTACLE (TYPE 0) REAR MOUNTING
	2 +.085 (2.16) 3 +.138 (3.51) 4 +.138 (3.51) 5 +.085 (2.16) 6 +.000 (0.00)	Contacts Location Vaxis (mm) Contact position ID (mm) Location Y-axis (mm) contact position ID X-axis (mm) Y-axis (mm) +.146 (3.71) 8 138 (3.51) 045 (1.14) +.118 (3.00) 9 138 (3.51) 045 (1.14) 045 (1.14) 10 008 (2.16) +.118 (3.00) 118 (3.00) 12 049 (1.24) 035 (0.89) 118 (3.00) 12 049 (1.24) 035 (0.89) 118 (3.00)			۸ ۲	
	Shell Arrangement Nu size no. co	pplicable to MIL-DTL-38999 only) mber of Size Service Contact Supersedes natacts contacts rating location 13 22D M All MS27526-35				\øa_
ω						Dim ØA ØAA R1 ØT
						SOURIAU shall not be liable for any due to a use of the Products whi the Specifications issued by either of (professional recommendati
N						Country FR
						PN: 8D011N
					A 07-10-2 ISS DATE Designed By:	016 First Release Latest modification - by Date:
					TITLE	Composite
<u> </u>					SCALE NA	General linear Tolerances: ±
					SOURIA	WWW.SOURIAU.Co
					FORMAT A3	SOURIAU 8D011M3
	Н	G	F	E	D	C

